

Creación de perfil

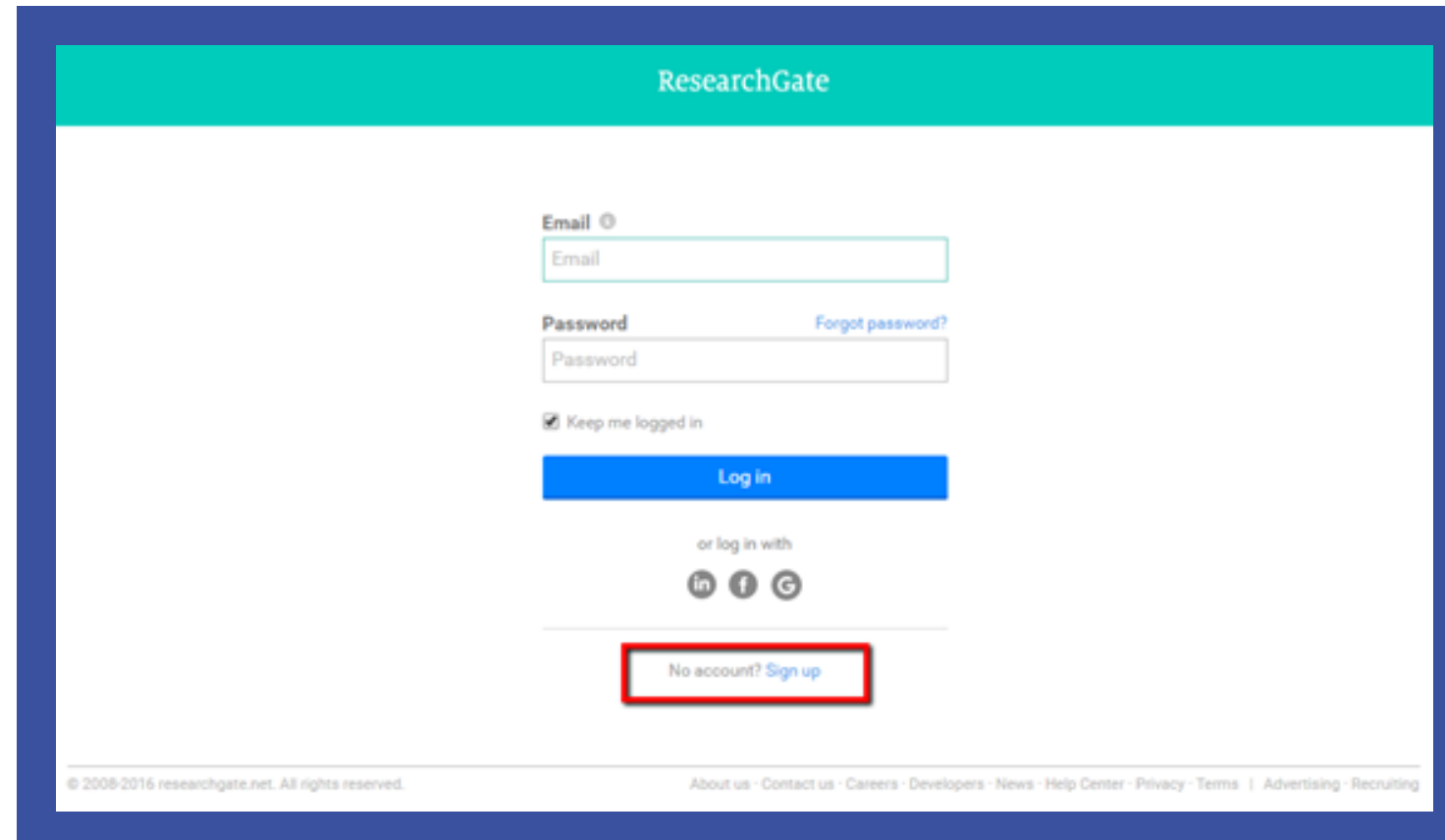
ResearchGate



Researchgate es una plataforma libre que permite recuperar documentos científicos e identificar investigadores y académicos. Puedes crear un perfil personal y proporcionar información actualizada en la web.





Para crear tu cuenta en **Researchgate** sigue estos pasos:

- 1 Ingresa a: <https://www.researchgate.net/>
- 2 Da clic en la opción **Sign In**

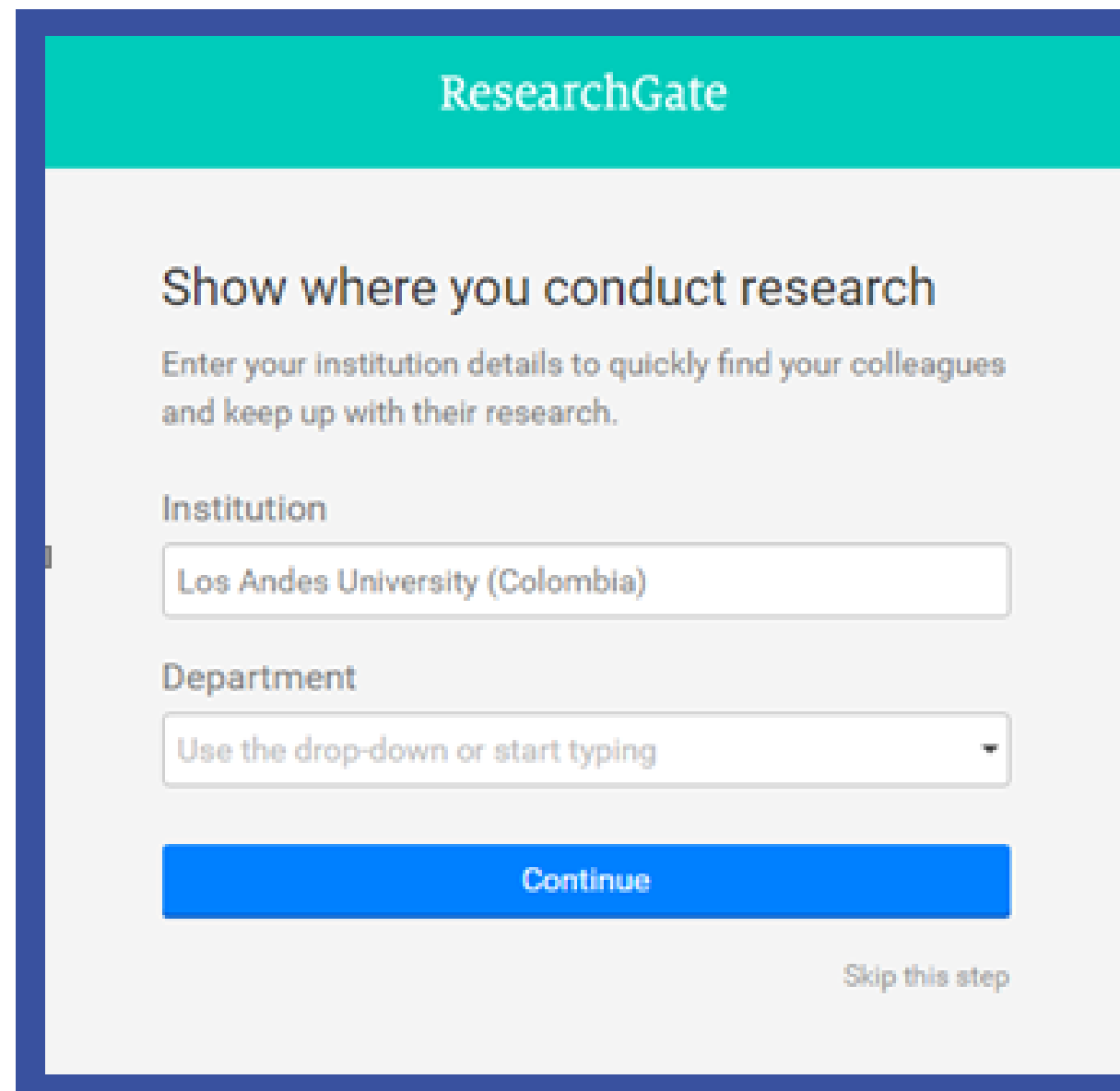
A screenshot of the ResearchGate login page. The page has a teal header with the "ResearchGate" logo. Below the header, there is a login form with fields for "Email" and "Password". A "Forgot password?" link is next to the password field. Below the fields is a checkbox labeled "Keep me logged in" and a blue "Log in" button. Underneath the button, it says "or log in with" followed by icons for LinkedIn, Facebook, and Google. At the bottom of the form, there is a link that says "No account? Sign up", which is highlighted with a red rectangular box. The footer of the page contains copyright information and various links like "About us", "Contact us", etc.

3 A continuación, selecciona el tipo de perfil.

What type of researcher are you?

	Academic or student University students and faculty, institute members, and independent researchers
	Corporate Technology or product developers, R&D specialists, and government employees in scientific roles
	Medical Health care professionals, including clinical researchers
	Not a researcher Journalists, citizen scientists, or anyone interested in reading and discovering research

- 4 Selecciona **Los Andes University (Colombia)**. Luego ingresa el departamento al cual perteneces.



ResearchGate

Show where you conduct research

Enter your institution details to quickly find your colleagues and keep up with their research.

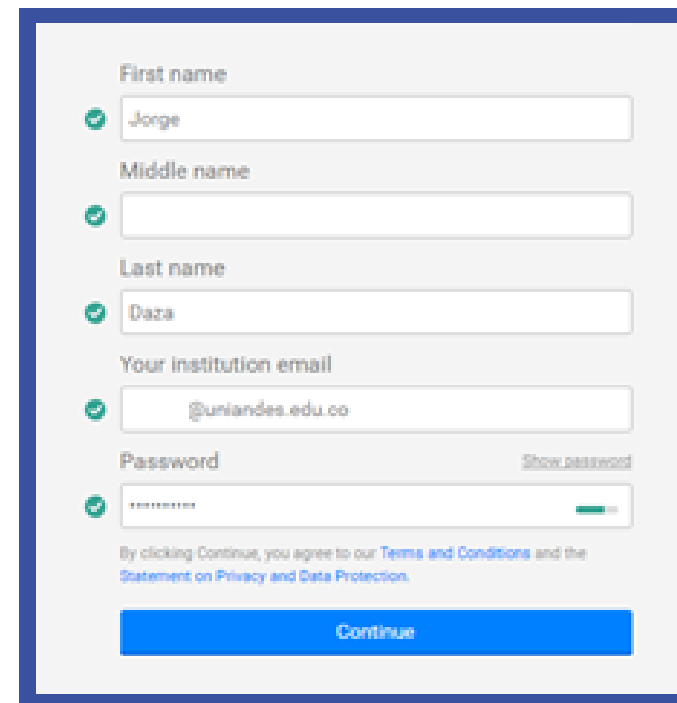
Institution

Department

[Continue](#)

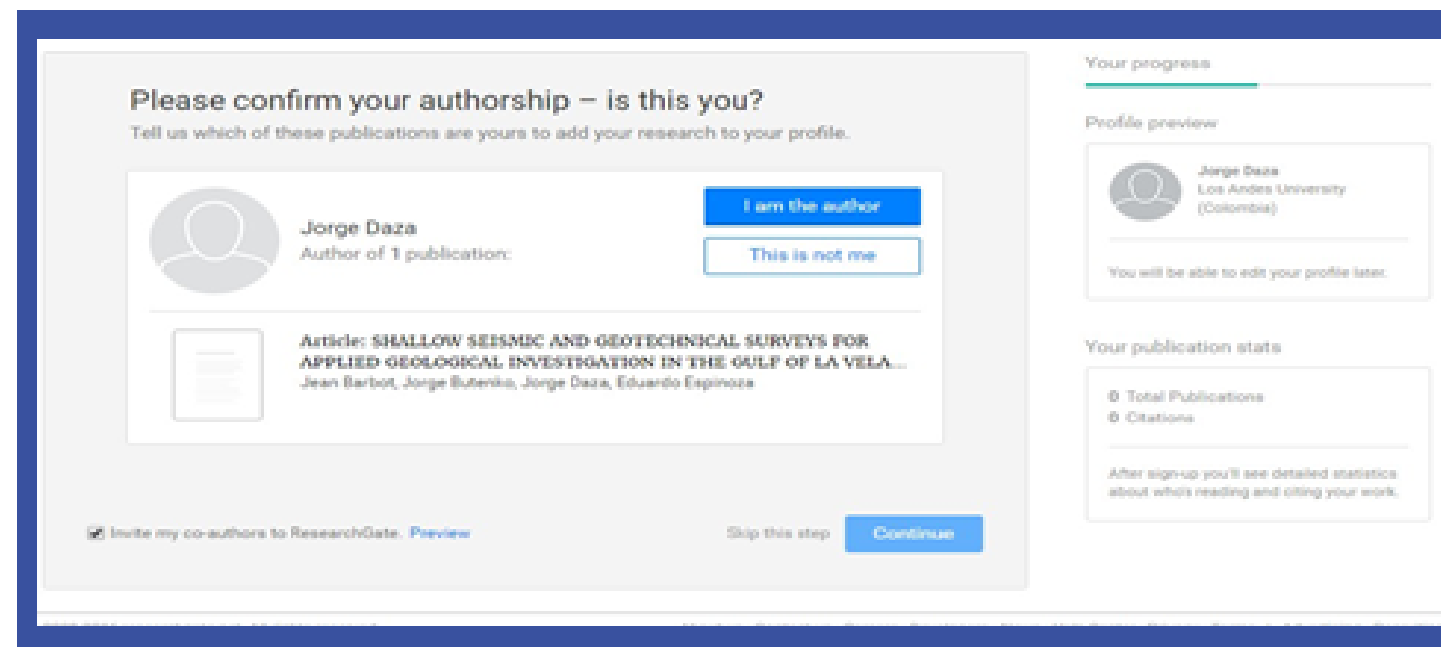
[Skip this step](#)

5 Diligencia el formulario.



Registration form for ResearchGate. The form includes fields for First name (Jorge), Middle name, Last name (Daza), Your institution email (@uniandes.edu.co), and Password. A 'Continue' button is at the bottom. A green checkmark is visible next to the first name field.

6 La página sugerirá algunos documentos, confirmando si eres el autor. En caso de que ningún documento sea de tu autoría, omite el paso.



Authorship confirmation page. The main heading is "Please confirm your authorship – is this you?". Below it, a box shows a profile for Jorge Daza, Author of 1 publication, with a button "I am the author" and a button "This is not me". Below this, a box shows a publication titled "Article: SHALLOW SEISMIC AND GEOTECHNICAL SURVEYS FOR APPLIED GEOLOGICAL INVESTIGATION IN THE GULF OF LA VELA..." by Jean Barbot, Jorge Buterika, Jorge Daza, Eduardo Espinoza. At the bottom, there is a checkbox "Invite my co-authors to ResearchGate. Preview" and a "Continue" button.

Your progress

Profile preview

Jorge Daza
Los Andes University
(Colombia)

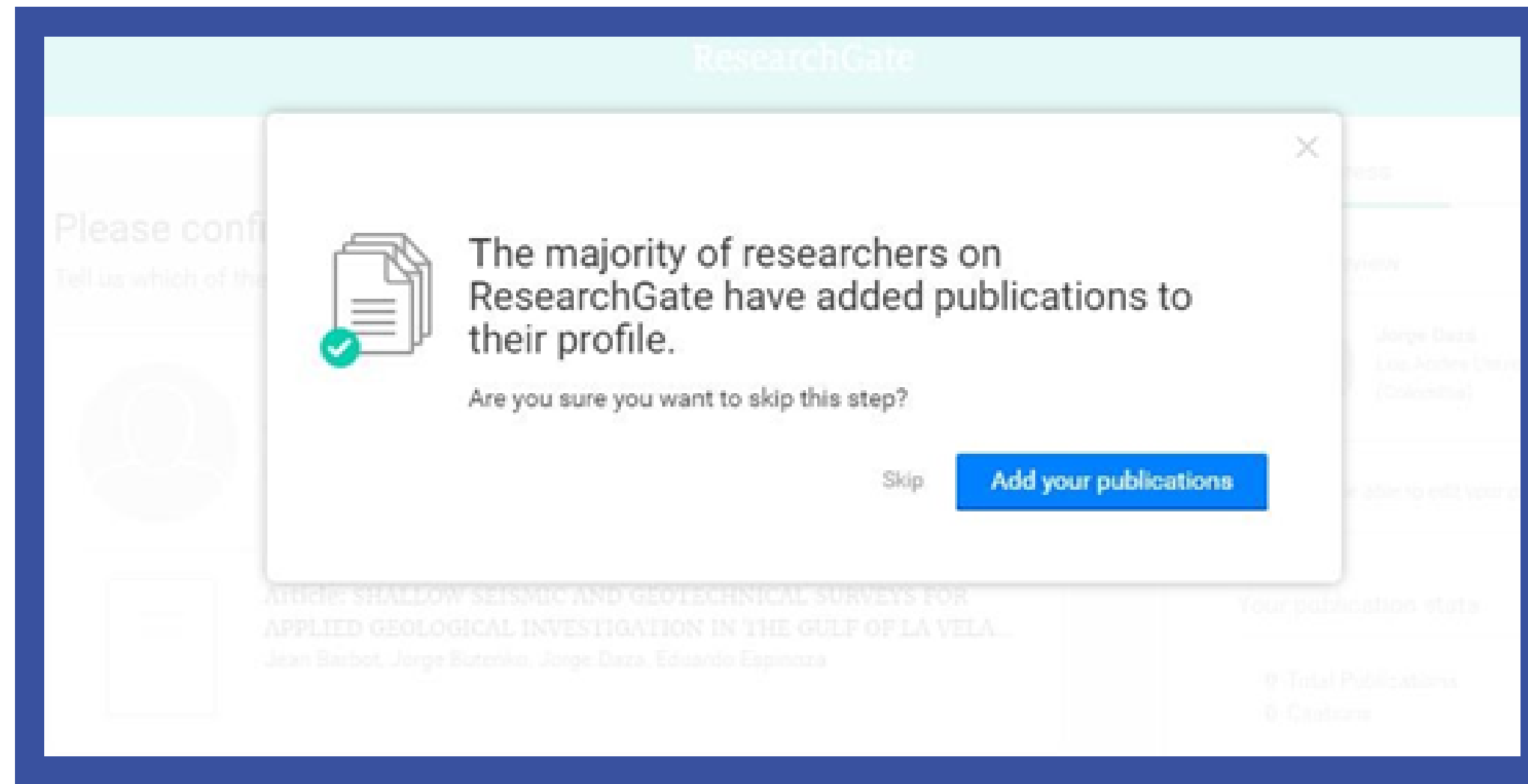
You will be able to edit your profile later.

Your publication stats

0 Total Publications
0 Citations

After sign-up you'll see detailed statistics about who's reading and citing your work.

- 6 Aquí puedes agregar tus publicaciones.
Antes de publicar los documentos en texto completo, consulta la disponibilidad y políticas del editor.



Para profundizar en este tema solicita una [capacitación](#) o contáctanos en



bibliosai@uniandes.edu.co



+57 322 8661837



[601] 339 49 49
Ext. 2152 - 3325